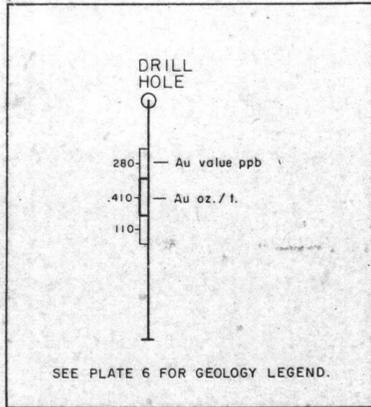


D<sub>1</sub> EAST TIE LINE

D<sub>1</sub>'

Elevation ASL  
Metres  
2160 -

Elevation ASL  
Metres  
- 2160



2150 -

- 2150

2140 -

- 2140

2130 -

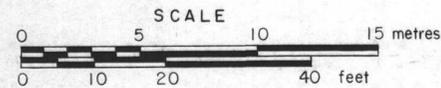

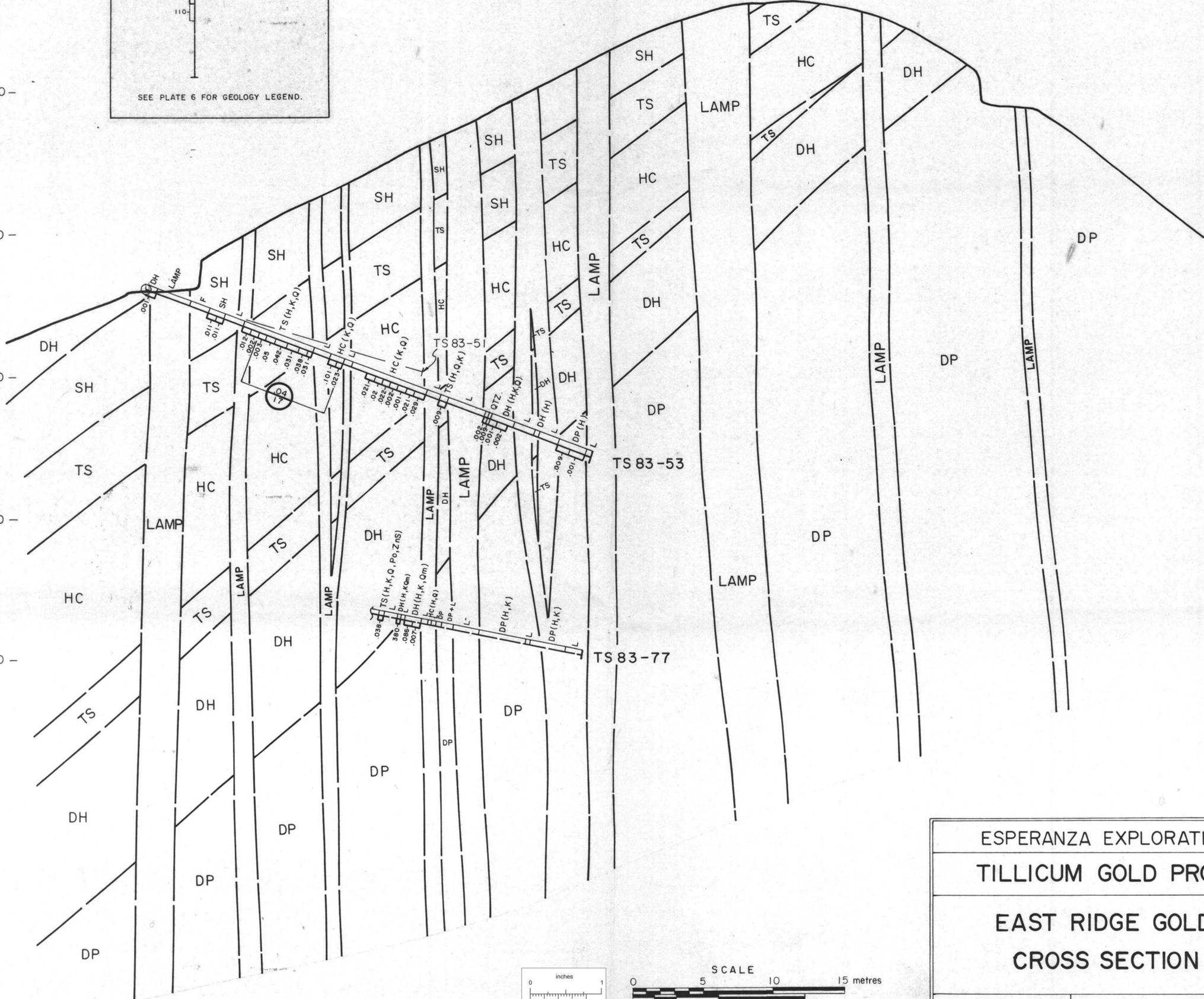
- 2130

2120 -

- 2120

2110 -

- 2110



|   |                  |              |
|---|------------------|--------------|
| ESPERANZA EXPLORATIONS LTD.                       |                  |              |
| TILlicum GOLD PROPERTY                            |                  |              |
| EAST RIDGE GOLD ZONE                              |                  |              |
| CROSS SECTION <u>D<sub>1</sub>-D<sub>1</sub>'</u> |                  |              |
| NTS: 82 F/13                                      | SCALE: 1:200     | PLATE: 11b.2 |
| DATE: FEB., 1984                                  | DRAWN: JM/r.w.r. |              |

822795